

TLES4F Energy-optimized Compressor R134a 220-240V 50Hz

Application TLES4F	SECOP
Blue stripe R134	
Approvals Barcode on white background	serial number 102G 4410
Yellow background Country of origin or manufacturer	•CE Made by Secop

SECOP

General									
Code number	102G4410								
Approvals	EN 60335-2-34 w. Annex AA								
Compressors on pallet	125								

Application

Frequency

Application

32°C

38°C

43°C

Cooling requirements

Remarks on application:

	LE	3P
Hz	50	60
°C	-35 to -10	-
V	198 - 254	-
°C	60 (70)	-
°C	125 (135)	_
	°C V °C	Hz 50 °C -35 to -10 V 198 - 254 °C 60 (70)

Hz

LBP MBP HBP LBP MBP HBP

S

S

S

50

_ | _ | _ | _

_

- - - - - -

- | -

= Static cooling normally sufficient

O = Oil cooling

S

60

_

_

_

- $F_1 = Fan \text{ cooling } 1.5 \text{ m/s}$
 - (compressor compartment temperature equal to ambient temperature)
- F_2 = Fan cooling 3.0 m/s necessary
- SG = Suction gas cooling normally sufficent
- = not applicable in this area

Motor

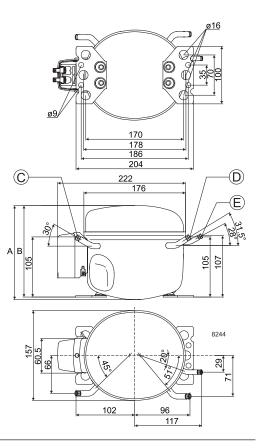
Motor type	RSIR/RSCR				
LRA (rated after 4 sec. UL984), HST LST	А	-	2.9		
Cut in Current, HST LST	А	-	7.6		
Resistance, main start winding (25°C)	Ω	25.7	15.7		

Design

Displacement	cm ³	3.86
Oil quantity (type)	cm ³	180 (polyolester)
Maximum refrigerant charge	g	400
Free gas volume in compressor	cm ³	1790
Weight without electrical equipment	kg	7.5

Dimensions

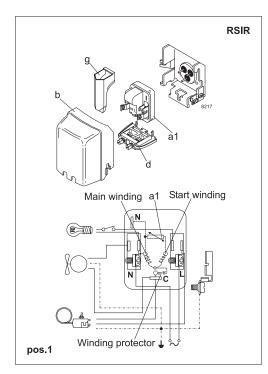
Height	mm	A 173
		B 169
		B1 –
		B2 –
Suction connector	location/I.D. mm angle	C 6.2 30°
	material comment	Cu-plated steel Al cap
Process connector	location/I.D. mm angle	D 6.2 31.5°
	material comment	Cu-plated steel Al cap
Discharge connector	location/I.D. mm angle	E 5.0 28°
	material comment	Cu-plated steel Al cap
Oil cooler connector	location/I.D. mm angle	F –
	material comment	_
Connector tolerance	I.D. mm	±0.09, on 5.0 +0.12/+0.20
Remarks:		

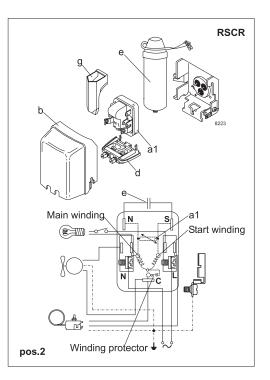


November 2011

EN 12900 Household (CECOMAF)				220V, 50Hz, static cooling, PTC consumption incl.													
Evap. temp in °C	-45	-40	-35	-30	-25	-23.3	-20	-15	-10	-6.7	-5	0	5	7.2	10	15	20
Capacity in W			32.6	49.5	70.0	77.9	94.8	124	160								
Power cons. in W			59.9	69.5	80.0	83.8	91.4	104	118								
Current cons. in A			0.45	0.49	0.54	0.56	0.60	0.66	0.73								
COP in W/W			0.54	0.71	0.88	0.93	1.04	1.20	1.35								
			•														

ASHRAE LBP	220V, 50Hz, static cooling, PTC consumption incl.																
Evap. temp in °C	-45	-40	-35	-30	-25	-23.3	-20	-15	-10	-6.7	-5	0	5	7.2	10	15	20
Capacity in W			40.1	61.1	86.4	96.2	117	154	197								
Power cons. in W			59.9	69.5	80.0	83.8	91.4	104	118								
Current cons. in A			0.45	0.49	0.54	0.56	0.60	0.66	0.73								
COP in W/W			0.67	0.88	1.08	1.15	1.28	1.48	1.67								





Accessories for	TLES4F	Figure	Code number	Test conditions	EN 12900/ CECOMAF	ASHRAE
PTC starting device	6.3 mm spade connectors	a1	103N0011	Condensing temperature	55°C	55°C
	4.8 mm spade connectors	(pos. 1)	103N0018	Ambient temperature	32°C	32°C
PTC starting device	6.3 mm spade connectors	a1	103N0016	Suction gas temperature	32°C	32°C
	4.8 mm spade connectors	(pos. 2)	103N0021	Liquid temperature	no subcooling	32°C
Cover		b	103N2010			
Cord relief		d	103N1010	Mounting accessories		Code number
Run capacitor	6.3 mm spade connectors		117-7117	Bolt joint for one comp.	Ø: 16 mm	118-1917
4 μF (optional)	4.8 mm spade connectors	e	117-7119	Bolt joint in quantities	Ø: 16 mm	118-1918
Protection screen for P	TC	g	103N0476	Snap-on in quantities	Ø: 16 mm	118-1919

Nidec GA Compressors accepts no responsibility for possible errors in catalogs, brochures, and other printed material. Nidec GA Compressors reserves the right to alter its products without notice. This also applies to products already on order provided that such alterations can be made without subsequential changes being necessary to specifications already agreed. All trademarks in this material are the property of the respective companies. Secop and the Secop logotype are trademarks of Nidec Global Appliance Germany GmbH. All rights reserved. www.secop.com