



HXK12AT KAPPA Tropical Compressor Superior Efficiency R600a 200-240V 50Hz

General

Code number	CDO00121
Approvals	EN 60335-2-34 w. Annex AA
Compressors on pallet	100

Application

Application	LBP				
Frequency	Hz	50	60		
Evaporating temperature	°C	-35 to -10	_		
Voltage range	V	170 to 264	_		
Max. condensing temperature continuous (short)	°C	65 (70)	_		
Max. winding temperature continuous (short)	°C	130 (130)	_		

Cooling requirements

Frequency	Hz		50			60	
Application		LBP	MBP	HBP	LBP	MBP	HBP
32°C		S	_	_	_	-	_
38°C		S	_	_	_	-	_
43°C		S	_	_	_	-	_

Remarks on application:

White background	Yellow background
1605/HXK12AT	SECOP
	MADE IN AUSTRIA
	200-240 V ~ 50 Hz
B S	SUCTION >,
1 2 2 3 3	052,1234567 0
Variant code	
Manufacturer/version code serial number check digit	
Suction connector indication	

Date code (YYWW)

S = Static cooling normally sufficient

O = Oil cooling

F₁ = Fan cooling 1.5 m/s (compressor compartment temperature equal to ambient temperature)

F₂ = Fan cooling 3.0 m/s necessary

SG = Suction gas cooling normally sufficent

= not applicable in this area

Motor

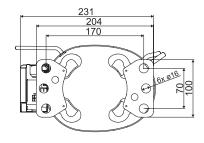
Motor type	RSCR/RSIR				
LRA (rated after 4 sec. UL984), HST LST	Α	_	6.6		
Cut in Current, HST LST	А	_	16.4		
Resistance, main start winding (25°C)	Ω	12.4	12.6		

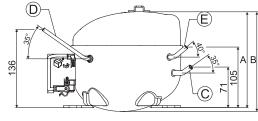
Design

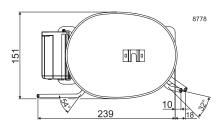
Displacement	cm ³	11.10
Oil quantity (type)	cm ³	165 (mineral)
Maximum refrigerant charge	g	150
Free gas volume in compressor	cm ³	1560
Weight without electrical equipment	kg	8.9

Dimensions

mm	A 167.0
	B 173.5
location/I.D. mm angle	C 6.15 35°
material comment	Cu-plated steel Rubber plug
location/O.D. mm angle	D 6.00 35°
material comment	Copper Rubber plug
location/I.D. mm angle	E 5.15 40°
material comment	Cu-plated steel Rubber plug
location/I.D. mm angle	F –
material comment	_
I.D. mm	±0.05
	location/I.D. mm angle material comment location/O.D. mm angle material comment location/I.D. mm angle material comment location/I.D. mm angle material comment







EN 12900 Household

200V, 50Hz, PTC consumption incl., static cooling

Evap. temp. in °C	-45	-40	-35	-30	-25	-23.3	-20	-15	-10	-6.7	-5	0	5	7.2	10	15	20
Capacity in W			94.1	117	150	163	191	242	301								
Power cons. in W			99.9	104	112	116	124	140	158								
Current cons. in A			0.57	0.58	0.61	0.63	0.66	0.73	0.82								
COP in W/W			0.94	1.13	1.34	1.41	1.54	1.73	1.91								

ASHRAE LBP

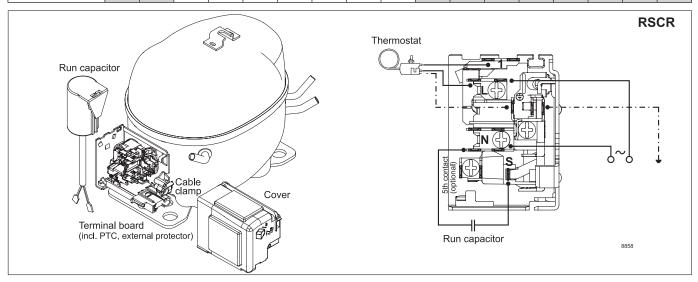
200V, 50Hz, PTC consumption incl., static cooling

Evap. temp. in °C	-45	-40	-35	-30	-25	-23.3	-20	-15	-10	-6.7	-5	0	5	7.2	10	15	20
Capacity in W			115	143	183	198	233	295	367								
Power cons. in W			99.6	104	112	115	123	139	157								
Current cons. in A			0.57	0.58	0.61	0.63	0.66	0.73	0.81								
COP in W/W			1.15	1.38	1.64	1.72	1.89	2.12	2.34								

ASHRAE LBP

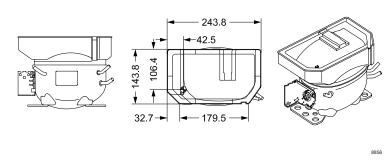
200V, 50Hz, RC 4 μ F, PTC consumption incl., static cooling

Evap. temp. in °C	-45	-40	-35	-30	-25	-23.3	-20	-15	-10	-6.7	-5	0	5	7.2	10	15	20
Capacity in W			116	145	184	200	235	298	371								
Power cons. in W			96.9	101	109	112	120	135	153								
Current cons. in A			0.55	0.56	0.59	0.6	0.64	0.7	0.78								
COP in W/W			1.20	1.44	1.70	1.79	1.96	2.20	2.43								



Dimension of evaporation tray

Outline dimensions with plastic evaporation tray



Accessories for HXK12	2AT	Code number
Run capacitor (optional)	6.3 mm spade connectors	4 μF
Terminal board	6.3 mm spade connectors	DAFP
(incl. PTC and external protector)	DAFP
Motor protector	AE 72 FU x	FP
Cable clamp (screws not include	d)	11341000
Cover		15759500
Evaporation tray (optional)		11318802
All-in-one equipment, e.g. 4ZN		Code number
Cover / cable clamp + screws / e	arthing screw	16168000

Test conditions	EN 12900 Household	ASHRAE LBP
Condensing temperature	55°C	54.4°C
Ambient temperature	32°C	32°C
Suction gas temperature	32°C	32°C
Liquid temperature	no subcooling	32°C

Mounting accessories	Code number
on request, various options available	

Nidec GA Compressors accepts no responsibility for possible errors in catalogs, brochures, and other printed material. Nidec GA Compressors reserves the right to alter its products without notice. This also applies to products already on order provided that such alterations can be made without subsequential changes being necessary to specifications already agreed. All trademarks in this material are the property of the respective companies. Secop and the Secop logotype are trademarks of Nidec Global Appliance Germany GmbH. All rights reserved. www.secop.com